

dealroom.co



ITALIAN TECH WEEK

# The state of startups & VC in Italy

**Keynote by Yoram Wijngaarde** 27th September, 2023 | Turin, Italy

#### **About this report...**

The state of startups & VC in Italy provides an updated overview of the venture capital ecosystem in Italy, such as how Italy compares to EU countries, how its investments are distributed across different dimensions, and how its investors base is composed.

The report is presented at the <u>Italian Tech Week</u> (ITW), one of Italy's most important conferences on technology and innovation, by Dealroom CEO and founder Yoram Wijngaarde.

This is Dealroom's 3rd edition, sponsored by **P101**, a leading Italian early-stage VC.





2022

The state of startups & VC in Italy

» Read report



2021

Startups and investments: where is Italy at?

» Read report





dealroom.co



## P101 Ventures Italian Early-stage VC firm

P101, based in Milan, is a pioneering venture capital firm founded in 2013. With a focus on digital and technology sectors, P101 empowers European early-stage innovative startups.

We support entrepreneurs navigating challenges, scaling effectively, and positioning themselves as future industry leaders. We provide unique resources, including deep operational expertise, strategic guidance and global connections.

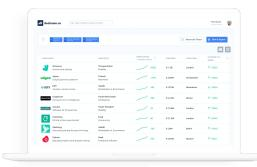




## Dealroom.co Global startup & venture capital intelligence platform

Dealroom.co is the foremost data provider on startup, early-stage and growth company ecosystems in Europe and around the globe.

Founded in Amsterdam in 2013, we now work with many of the world's most prominent investors, entrepreneurs and government organizations to provide transparency, analysis and insights on venture capital activity.











1. The rise of Italy's startup ecosystem

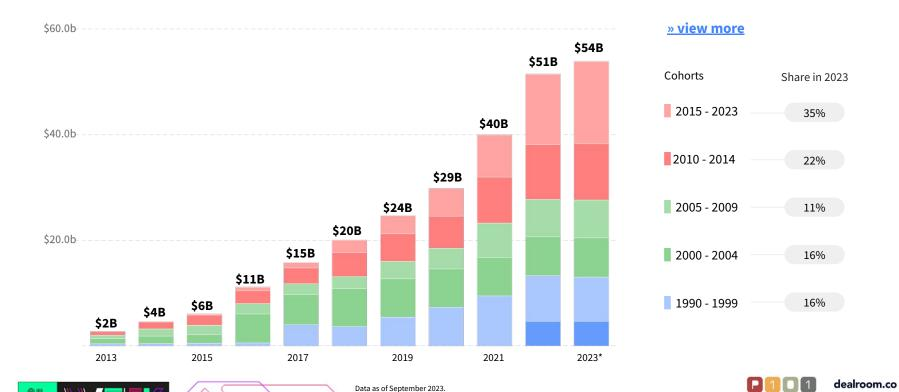
2. Market sentiment today

3. Looking ahead



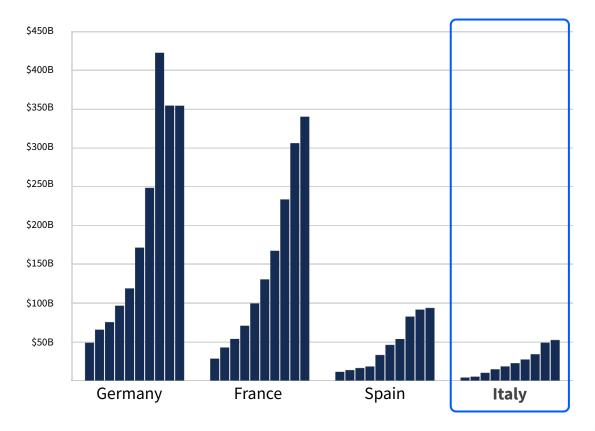


### The combined enterprise value of Italian startups has reached \$54B in 2023 YTD.



Italy's tech ecosystem is much younger than that of other major European economies.

#### Combined value of startup ecosystems <u>» view more</u>





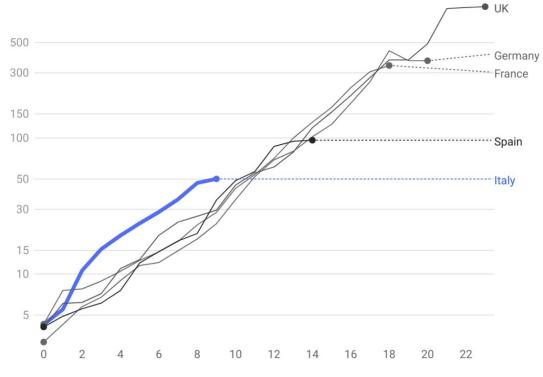
Combined enterprise value of companies HQ in each respective ecosystem. Data as of September 2023.





dealroom.co

But Italy is on a similar growth trajectory as those countries (even somewhat ahead of the curve). Ecosystem value: combined enterprise value of startups (\$ billions, log scale)



Number of years since \$4B value reached

Combined enterprise value of companies HQ in each respective ecosystem. Data as of September 2023.





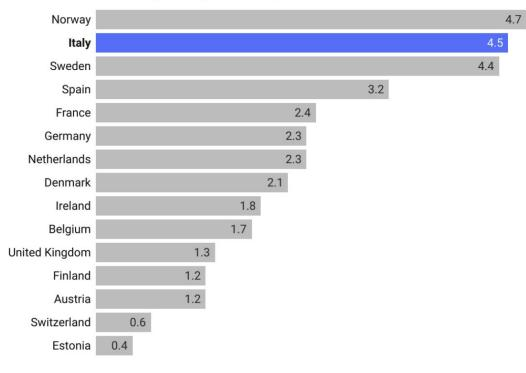






Italy is one of the fastest developing startup ecosystems in Europe, albeit from a small base.





2023E calculated based on H12023 data. Data as of O3 2023.







1. The rise of Italy's startup ecosystem

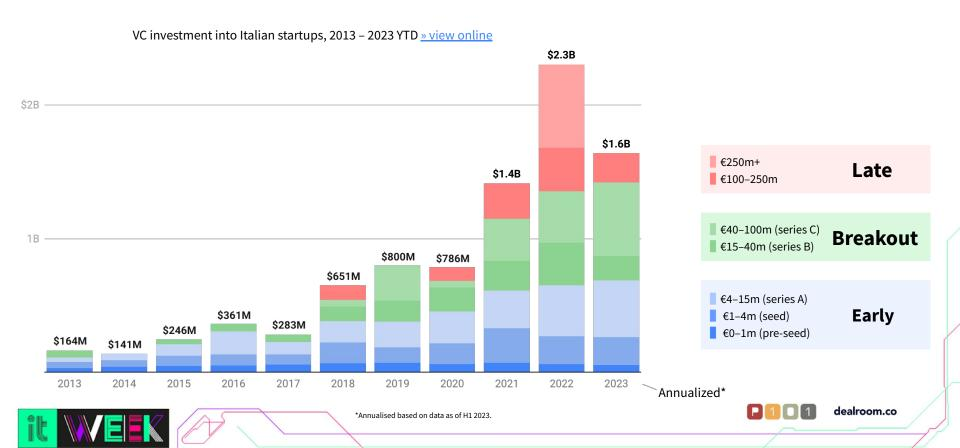
2. Market sentiment today

3. Looking ahead

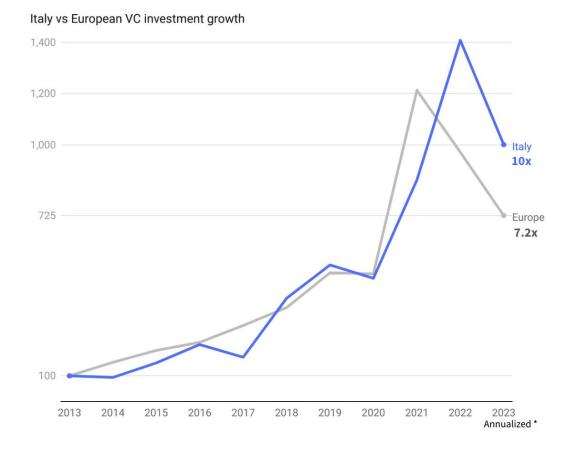




### Investment into Italian startups is expected to reach over \$ 1 billion this year.



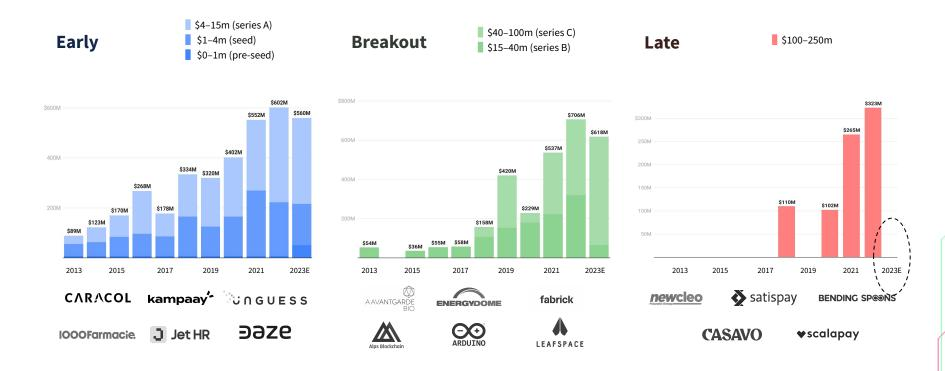
# Italy has been on a slightly different curve than than the rest of Europe.







## It's mainly late stage investment that dried up in 2023.



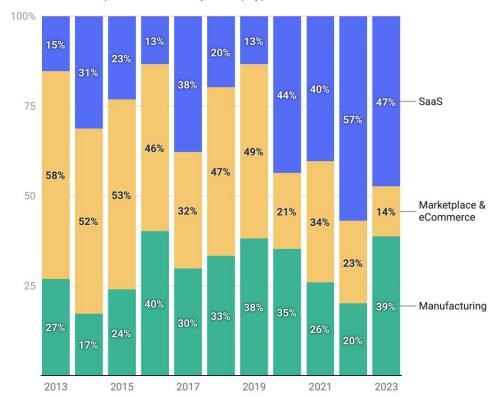




## A shift to SaaS and Manufacturing of physical products.

Away from Marketplaces & eCommerce.

#### Italian Venture capital investment by startup type

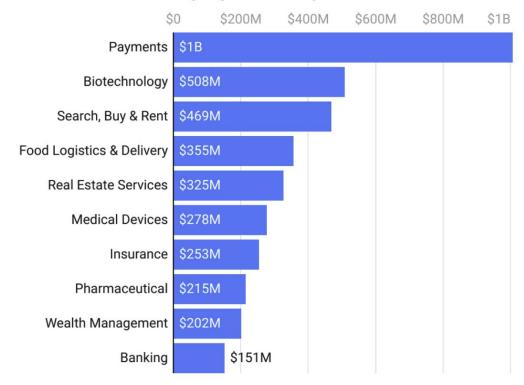






In the last few years, the top segments have been Payments and Proptech.

#### VC investment into leading segments in Italy

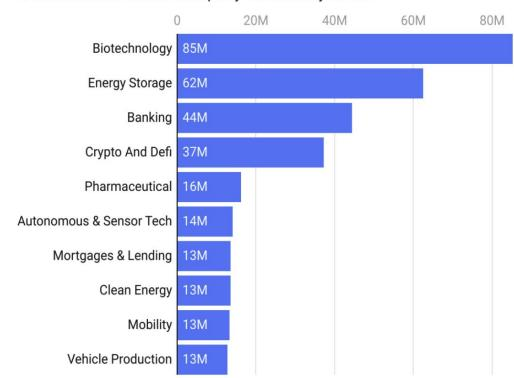






## In 2023, there's more frontier tech & physical tech.

VC investment in Italian startups by sub-industry in 2023

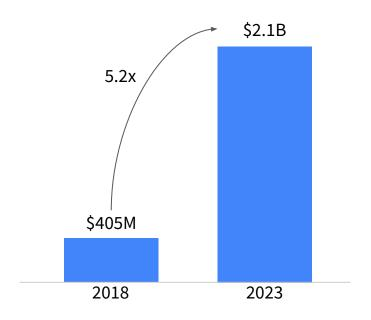






## The rise of Italian science spinoffs: 5x growth in combined value.

Combined enterprise value of Italian spinoffs wiew more



Selected Italian spinoffs





























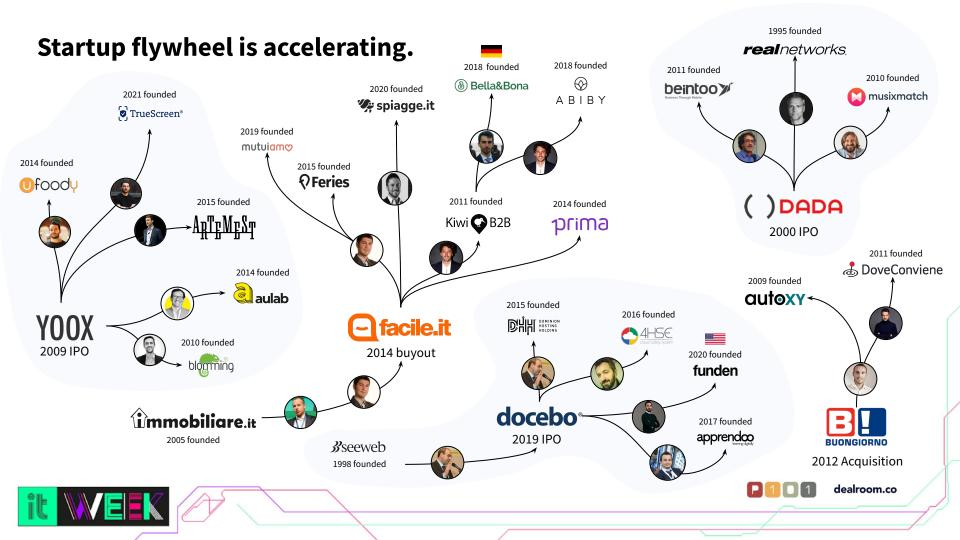
1. The rise of Italy's tech ecosystem

2. Market sentiment today

3. Looking ahead

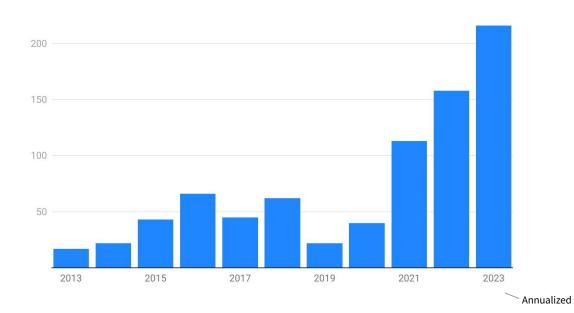






## M&A activity of Italian startups and tech companies is up.

Number of acquisitions and buyouts of startups and tech companies in Italy <u>» view more</u>



#### Selected exits since 2018

Exit Acquiror EryDel QUINCE **ShopFully** MEDIA TPG musixmatch CAMPARI **TANNICO** GROUP Etsy **depop 521**° **Bregal**Partners Medipass Advanced Medical Services //DWS Namirial  $\Lambda\,M\,B\,I\,E\,N\,T\,\Lambda$ **'19** vetrya viralize facile.it EQT TUIGROUP **musement** 

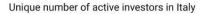


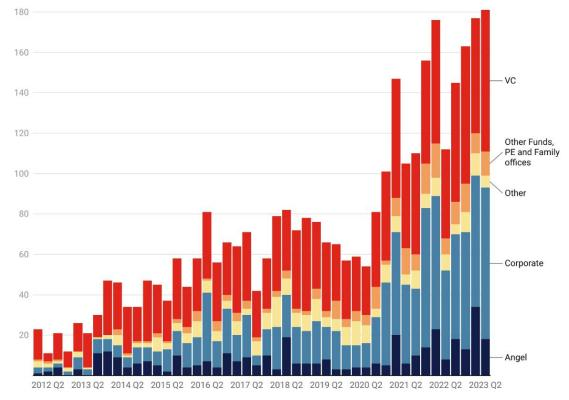
\*Annualised based on data as of H1 2023.



dealroom.co

Dramatic increase in the number of unique active investors into Italian VC rounds, even into Q2 2023.



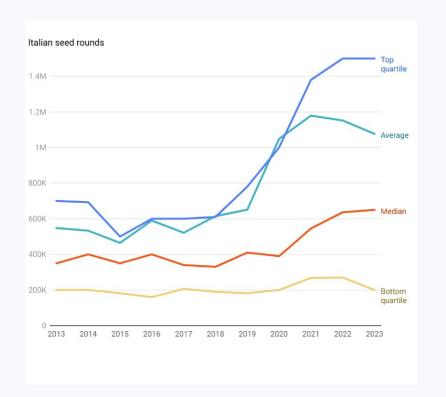


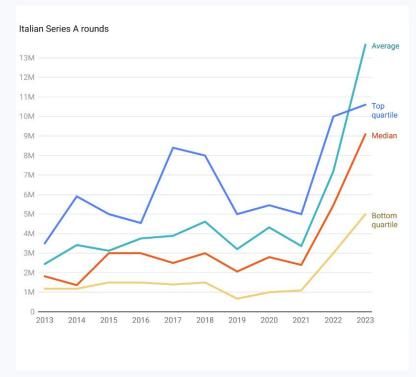






## A positive sign: seed and series A rounds are going up in size.

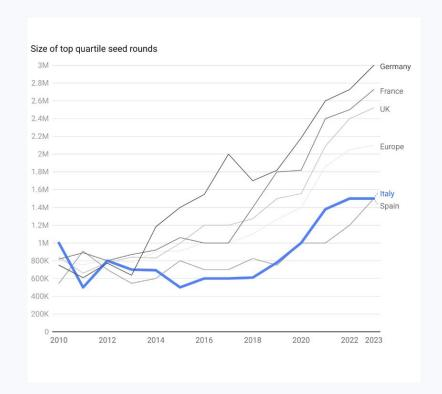


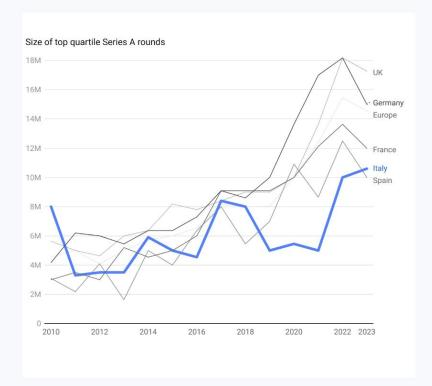






## On the right track: catching up with more mature tech ecosystems.

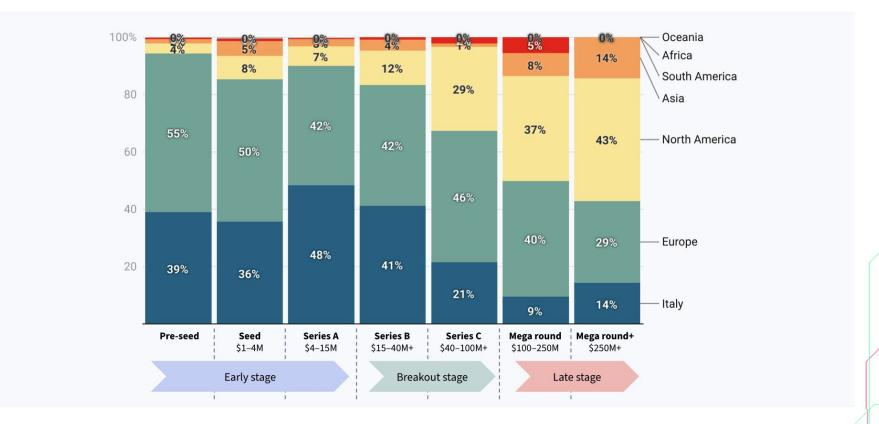








### From series C onwards, rounds are still dominated by foreign investors.

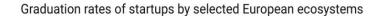


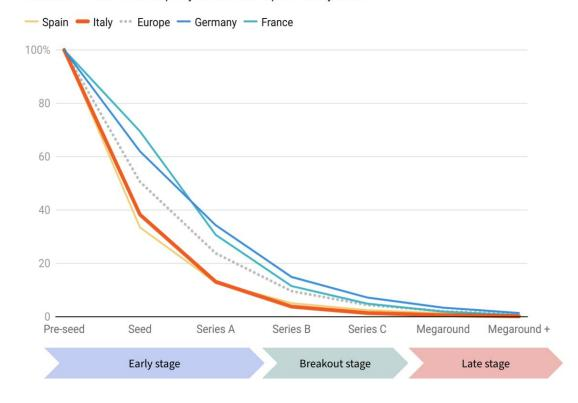




## Graduation rates are not there yet.

1 in 7 Italian pre-seeded startups obtain Series A funding compared to 1 in 5 seen across Europe

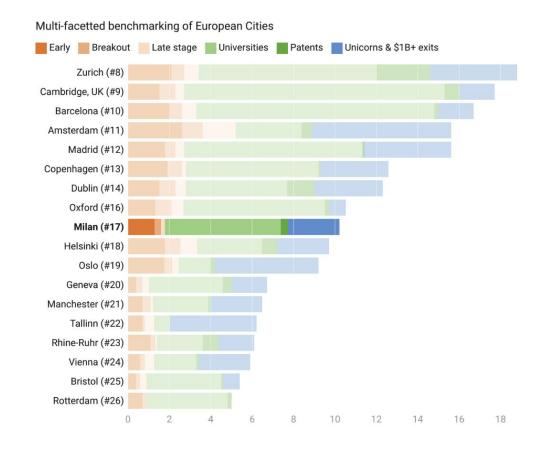








Milan + Turin ranks #18 city in Europe, in between, Oxford and Helsinki.







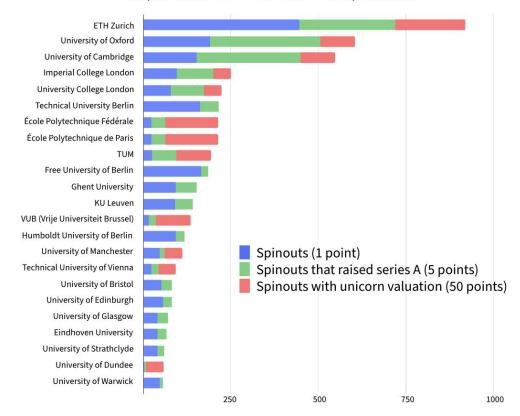




dealroom.co

Universities: Bocconi, Polytechnic, Bologna, and Turin are producing the most startup founders – but are not playing on international tech rankings yet.

#### European universities which created most spinout value\*

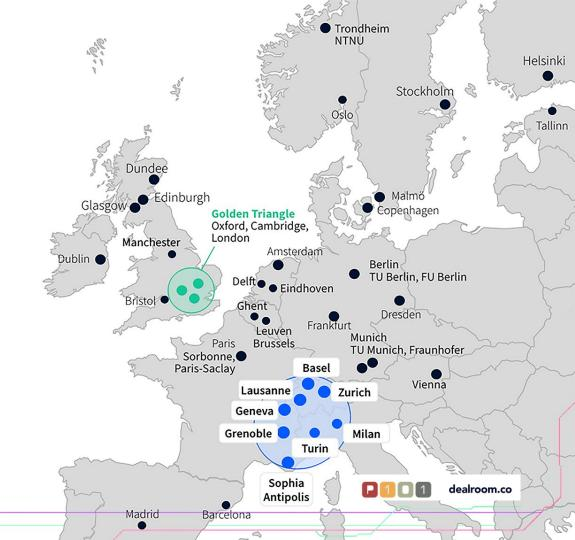






Lombardy would benefit from teaming up with nearby Deep Tech hubs.

An Alpine Research Cluster would easily rank #3 or #4 tech & science hub in Europe.





## Startups are strategic: corporate innovation is dominated by tech companies.

	TTESLE  Meta  ▲ Apple  Google  amazon	Sanofi  ASML  PHILIPS	NISSAN MOTOR COMPONENTIAL HONDA	ZTE中兴 Tencent Alibaba.com	NAVER  LG  SAMSUNG	Rolls-Royce AstraZeneca	SIEMENS	© RENAULT SQNOFI	Check Point  Elbit System  teva	FOXCODD:	STELLINTIS  FIRT  RECORDATI
Corporate R&D spend (\$ billions)	USA	EU-27	Japan	China	S. Korea	UK	Germany	France	Israel	Taiwan	Italy
Internet, software, hardware	114	9	9	15	17	1	4	2	1	3	0
Semiconductors	39	5	3	1	2	0	1	0	0	7	0
Pharma, biotech, healthcare	84	52	14	1	0	13	8	8	2	0	0
Automotive	19	46	39	6	4	4	34	8	0	0	8
Aerospace and Defense	11	8	0	0	0	2	0	2	0	0	2
Telecom	13	16	2	3	0	1	1	1	0	0	1
Oil & Gas	1	3	0	3	0	0	0	1	0	0	0





### Methodology

#### What is a startup?

Companies designed to grow fast. Generally, such companies are VC-investable businesses.

When startups are successful, they develop into scaleups (>50 people), grownups (>500 people) and result in big companies. Only companies founded since 1990 are included in this report.

What is a startup?

#### What is a unicorn?

Unicorns are (former) startups that reached US  $\in$  1B valuation or exit at one point in time.

What is a Unicorn?

#### **Underlying Data**

Dealroom's proprietary database and software aggregate data from multiple sources: harvesting public information, user-submitted data verified by Dealroom, data engineering. All data is verified and curated with an extensive manual process.

The data on which this report builds is available via <a href="mailto:app.dealroom.co">app.dealroom.co</a>. For more info please visit dealroom.co or contact <a href="mailto:support@dealroom.co">support@dealroom.co</a>. Data for this report was taken as of September 2023.

#### **Venture Capital, Investors**

Europe investors includes the entire European continent, the UK and Russia, but excludes Turkey and Italy.

Investment are referred to by their round labels such as Seed, Series A, B, C, ... late stage, and growth equity. VC investments exclude debt, non-equity funding, lending capital and grants.

#### **Regional Breakdown**

While many startups founded in Italy relocate beyond their borders, most maintain business-critical ties to their homelands.

In order to take this reality into account, this report includes both Italy-based startups, which maintain their main center of business (HQ) in their country of origin, and Italy-founded startups, which relocated their HQ outside of the Italy.





